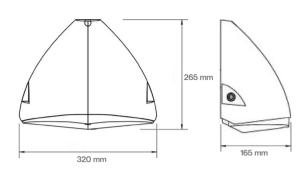

COMET RANGE

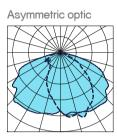














IP65



IK10

B

L80/B10 50.000 hrs

The Comet range incorporates a powder-coated cast aluminium wall mount body and polycarbonate diffuser which is available with a symmetrical optic or an asymmetric optic.

Supplied as standard with switchable CCT LED array, you can choose between 3000K and 4000K, and switchable power output from 13W to 28W. The emergency range of the Comet are fitted with the latest lithium iron phosphate LiFePO4 battery technology, which has a 3-year battery warranty.

The Comet range seamlessly integrates with Trojan's standard options, offering choices such as dimmable functionality and emergency configurations. Additionally, these luminaires can be seamlessly integrated into our intelligent lighting systems through wireless options, ushering in a new era of versatile illumination solutions.

| Part code | Optic | Power | Output | CCT | Length | Height | Depth |
|--------------|-------------|---------|-------------|-----------|--------|--------|-------|
| | | W | lm | K | mm | mm | mm |
| TLCOM/SY/CCT | Symmetircal | 13 - 28 | 1700 - 3500 | 3000/4000 | 320 | 265 | 165 |
| TLCOM/AS/CCT | Aymmetrical | | | | | | |

DD = DALI Dimmable SD = SwitchDim

MD = Mymesh Dim

CD = Casambi Dim

E = Emergency

ST = Self Test Emergency

ME = Mymesh Emergency

SL** = Slave

BL = Black finish

GR = Grey finish

PC = Photocell

MW = Microwave sensor



Get In Touch



